

A Privacy-Protecting Contact Tracing Experience

PACT protocol and its reference implementation CovidSafe was created by a multidisciplinary group from the University of Washington, University of Pennsylvania, Boston Public Health Commission and volunteers from Microsoft

University of Washington

Justin Chan Shyam Gollakota Joseph Jaeger Sham Kakade Jacob Sunshine Sudheesh Singanamalla Stefano Tessaro

University of Pennsylvania

Dean Foster

Boston Public Health Commission

Puneet Sharma

Microsoft Non-Researchers

Stephanie Blucker Mohini Borse Jackson Cowan Cory Gehr Steve Latta Joanna Ngai Lindsay Pyfer Akashdeep Singh

Microsoft Research

Jacob Alber Rajan Chari Landon Cox Kevin Gao Rafah A. Hosn Sham Kakade Sreekanth Kannepalli Rodrigo Kumpera John Langford Jonathan Larson Vanessa Milan Cheng Tan Alexey Taymanov

CovidSafe empowers healthy individuals to be aware of Covid-19 risks and enables infected individuals to speed up the contact tracing process.

Protect Others

Do their part in society to flatten the curve

Protect those in their community by reducing riskexposure with contact tracing

Protect Themselves

Get notified by public health officials about high-risk areas

Symptom tracking

Self-reporting (+) status (with verification)

Self-educate with self care tips

Help Contact Tracers

Collect symptom and contact information

Prepare information quickly for contact tracing interviews

Send relevant contact trace data directly to public health agencies

Rights based

We start from a foundation of <u>privacy</u> and control by the user so they are empowered to make better decisions from their data.

Community Driven

People can come together to donate data if they choose to do so. These actions are voluntary.

Inclusive

Design elements should account for wide range of abilities and backgrounds, including alternative languages. A website version is being developed for those without phones.

Transparent

Users should be clearly informed about who is collecting their data, how it will be used and why.

Data Minimization

Only data that is absolutely needed is to be collected and not held or used further than original intent.

Trust

Information can be overwhelming and have negative consequences if inaccurate. System needs to be secure and up to date to maintain user trust.

General Public

Healthy individuals without COVID-19

Individuals with COVID-19

Individuals who may have been exposed to SARS-Cov-2 and should be tested

Health Care Professionals

Doctors, nurses and other staff

Contact teams (may not always be a nurse)

User Journey

START Onboarding

Evaluate Evaluating exposure risk

PREPARE Prepare for contact tracing interview

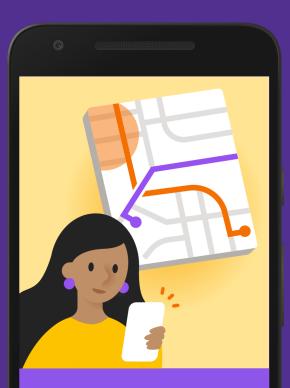
Keeping track of your symptoms

START

How does the user get started?

Download the App

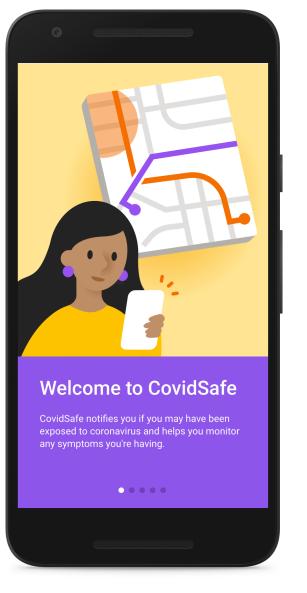
- Explore app features
- Understand your data privacy
- Control your notification and data settings

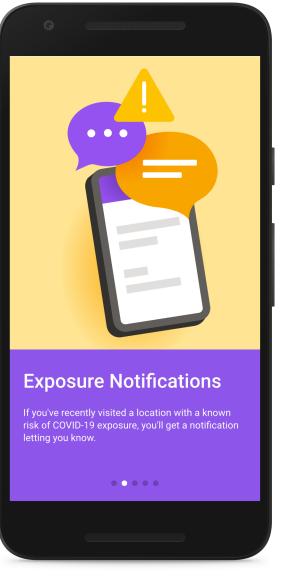


Welcome to CovidSafe

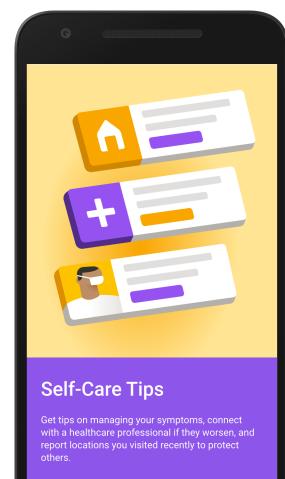
CovidSafe notifies you if you may have been exposed to coronavirus and helps you monitor any symptoms you're having.

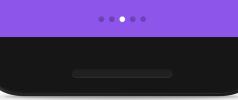
 $\bullet \bullet \bullet \bullet \bullet$





Exposure notifications

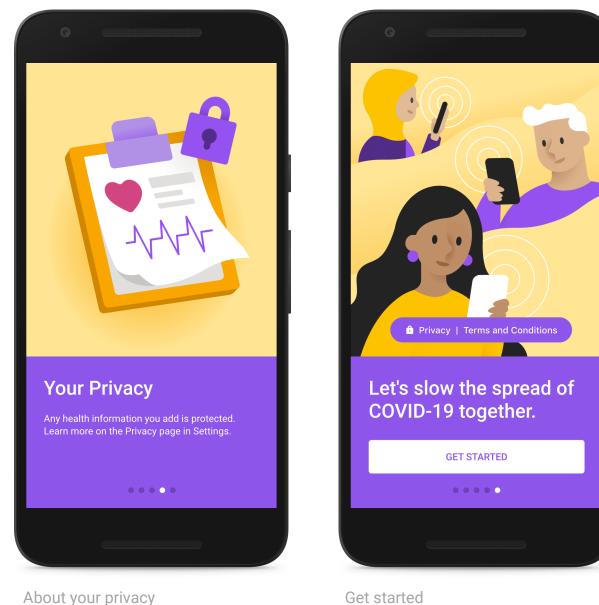




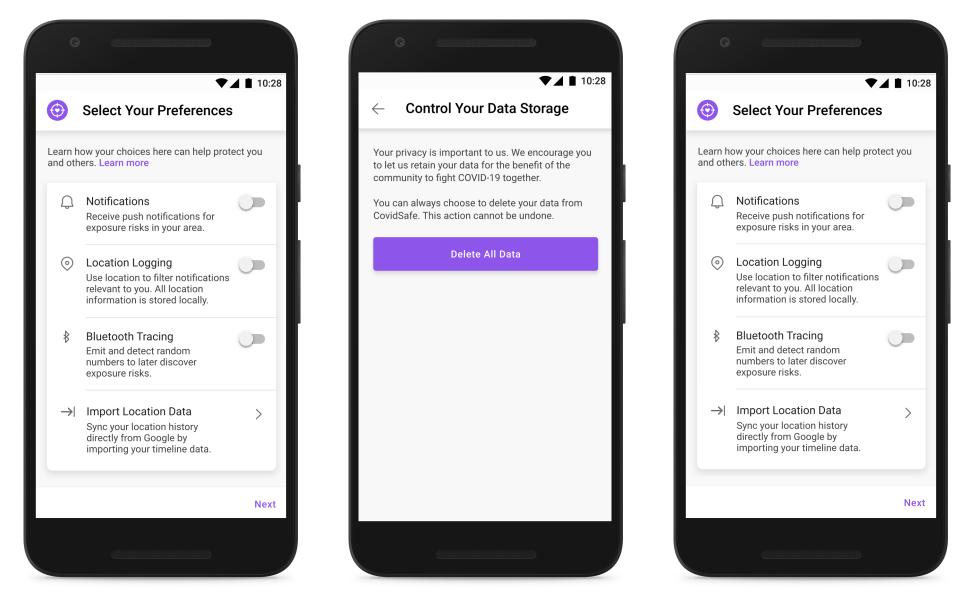
Self-help, care tips

Welcome

Start / Onboarding Flow



About your privacy



Preference settings

Data storage settings

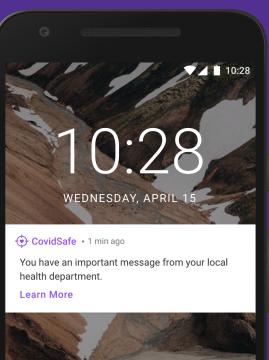
Select preferences turned on

EVALUATE

How does the user know when they have been exposed to risk?

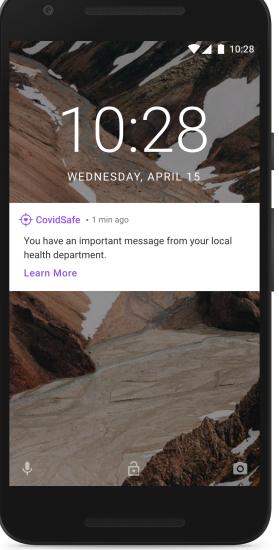
Exposure Notification

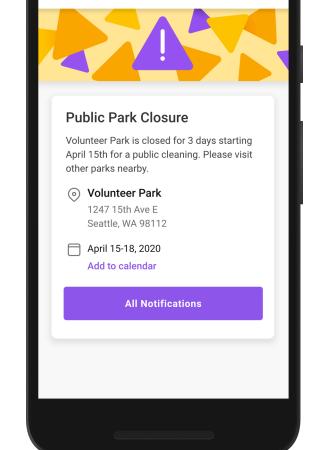
- When Notifications are turned On
- App pulls CovidSafe server for possible exposures
- App will match exposures to where you've been
- Your location information could be misconstrued.





Evaluate / Evaluating Exposure Risk

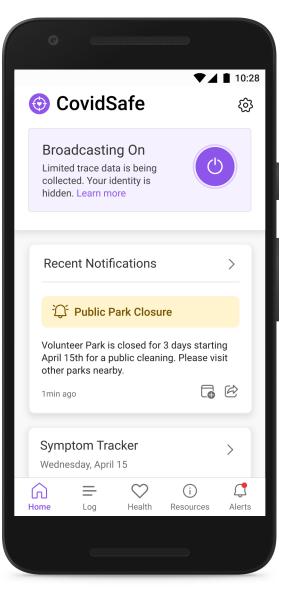




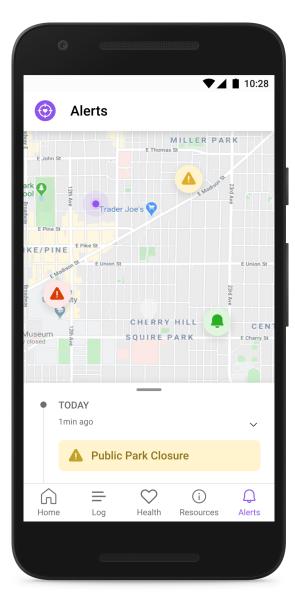
× Important information

▼▲ 10:2

Notification – Custom takeover



Home tab – Notification Module



Alert tab w/notifications list

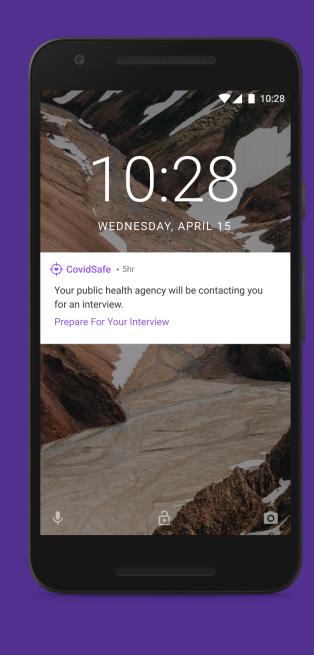
From Lock Screen

PREPARE


What happens when you are positive and need to prepare for a contact tracing interview?

Contact Tracing Prep

- App helps you aggregate all the information you need for your contact tracing interview
- You can modify all the aggregated data
- You can opt-in to "submit" the questionnaire answers to your local public health agency if the app is connected to a case management tool
- For people just downloading the app for contact tracing preparation, the app can help them to retrospectively create their timeline



Prepare / Contact Tracing Preparation - Entry From Lock Screen



Lock screen notification

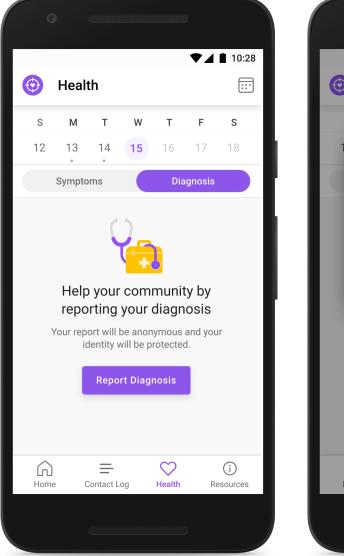
CovidSafe • 5hr

for an interview.

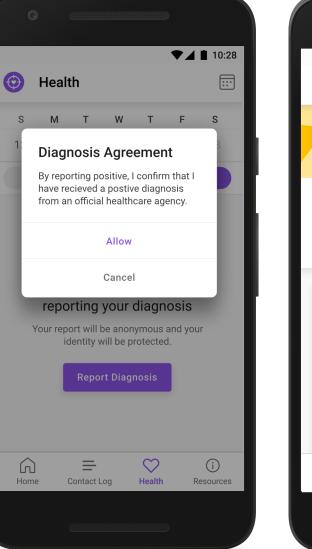
Prepare For Your Interview



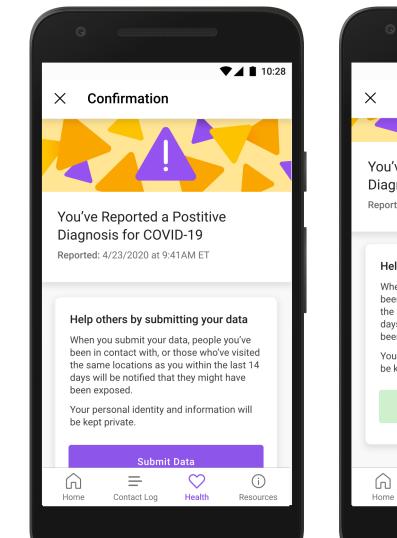
Prepare / Contact Tracing Preparation – Entry From Self-Report



From Diagnosis Screen



Diagnosis agreement OR authentication by code

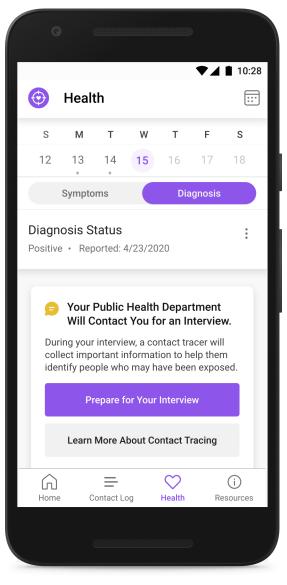


Full screen confirmation message

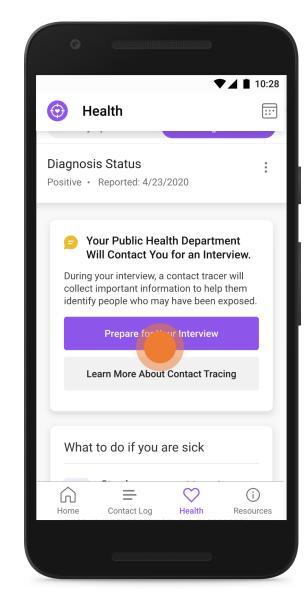
▼⊿ 🛔 10:28 × Confirmation You've Reported a Postitive **Diagnosis for COVID-19** Reported: 4/23/2020 at 9:41AM ET Help others by submitting your data When you submit your data, people you've been in contact with, or those who've visited the same locations as you within the last 14 days will be notified that they might have been exposed. Your personal identity and information will be kept private. ✓ Thanks for helping others \heartsuit = (i) Contact Log Health Resources

Submit your data

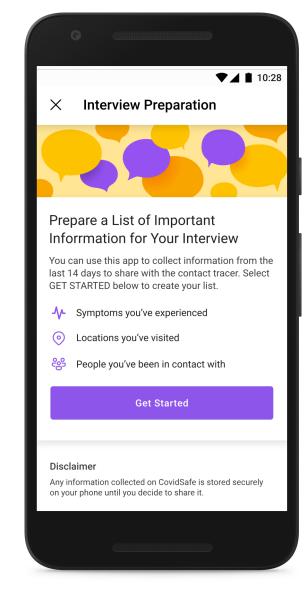
Prepare / Contact Tracing Preparation – Entry From Self-Report – Next Steps



After diagnosis

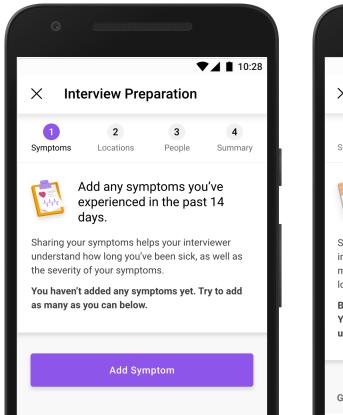


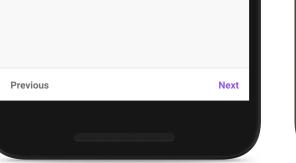
Module "

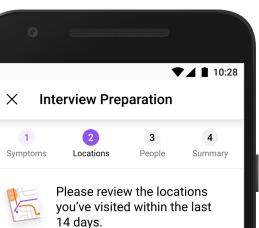


Get started

Prepare / Contact Tracing Preparation - Steps

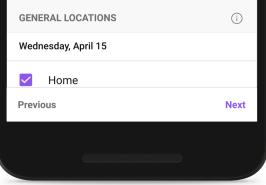




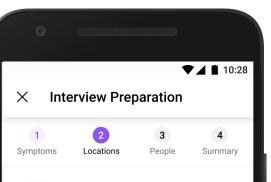


Sharing locations you've visited helps your interviewer learn about places where other people may have been exposed to COVID-19. Include any locations you visited for 10 minutes or more.

Below are the locations collected through the app. You can choose to hide certain locations by unchecking the selection box.



Locations – CovidSafe, Pre-populated

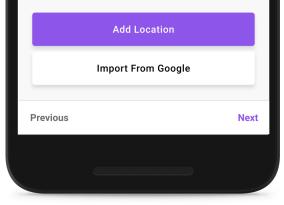


Add any locations you've visited in the past 14 days.

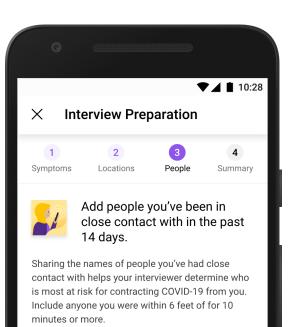
5

Sharing locations you've visited helps your interviewer learn about places where other people may have been exposed to COVID-19. Include any locations you visited for 10 minutes or more.

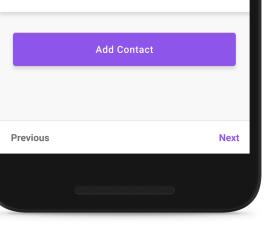
You haven't added any locations yet. You can either add them individually or import them from Google below.



Locations - Add or Google Import



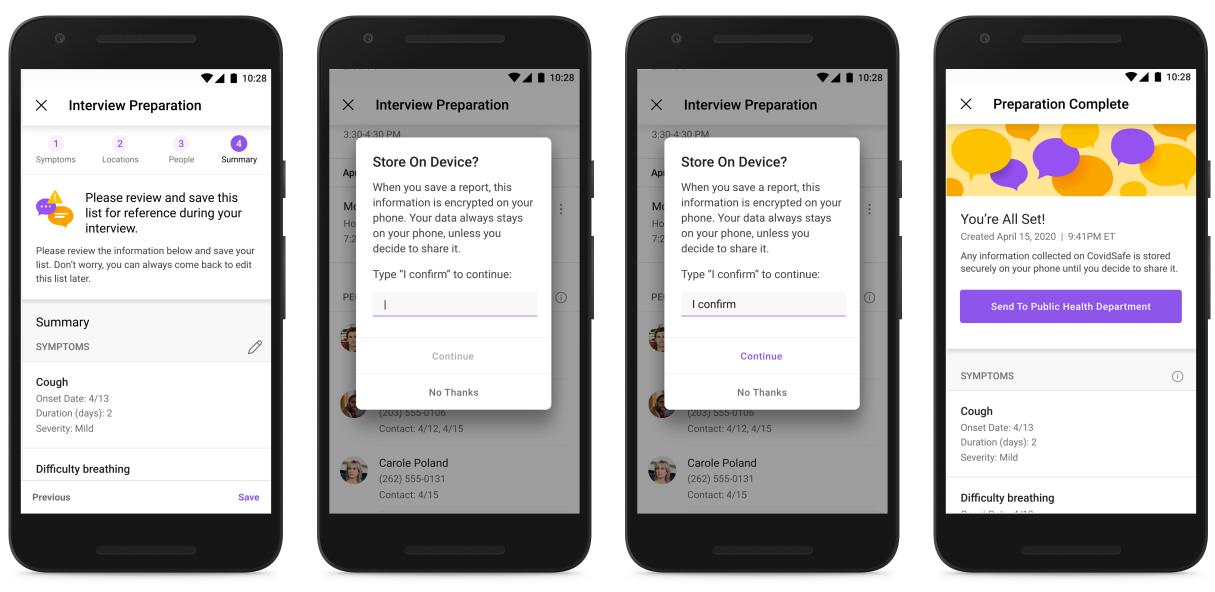
You haven't added any people yet. You can add them manually or from your contacts below.



People

Symptoms

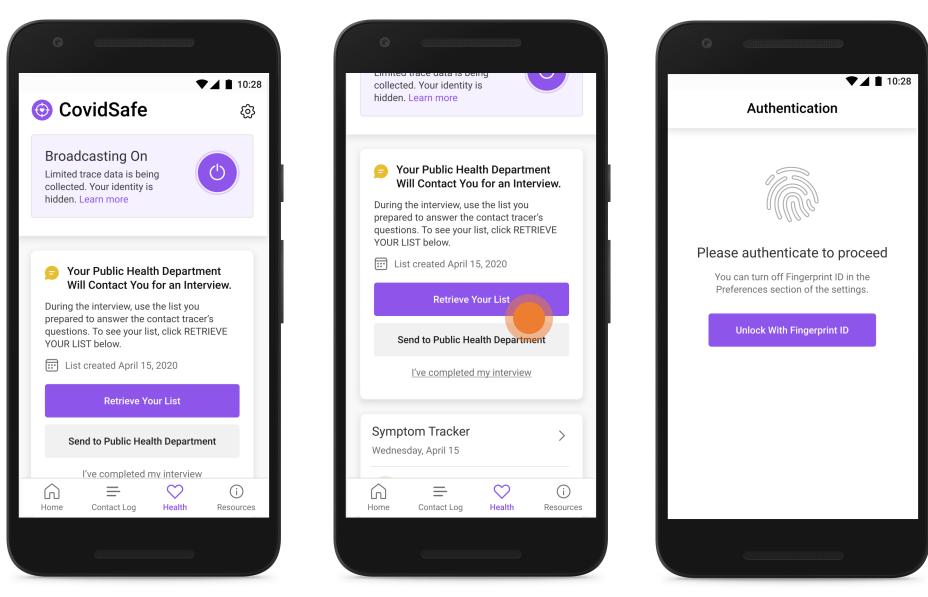
Prepare / Contact Tracing Preparation - Save to Device



Summary



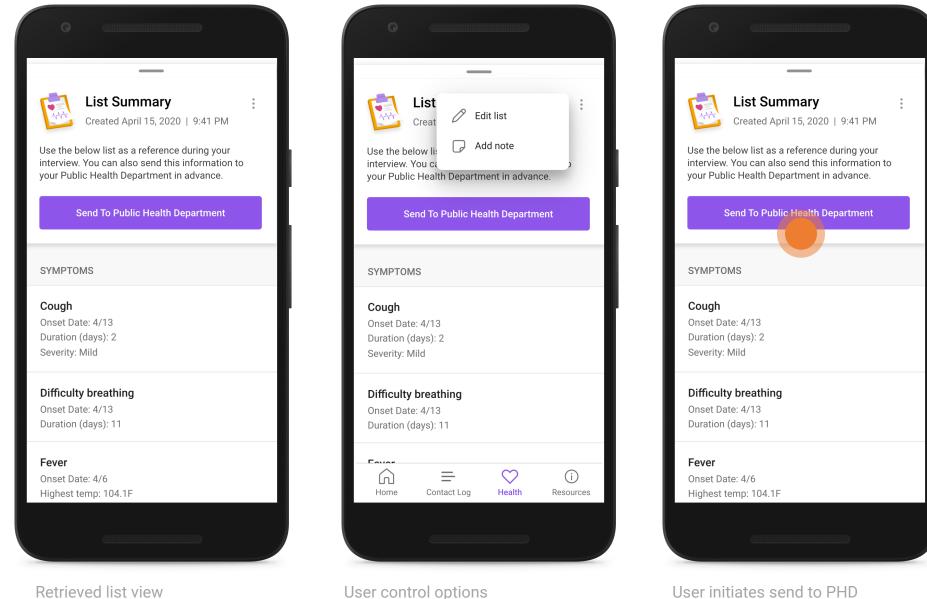
Confirmation + Send to Nurse



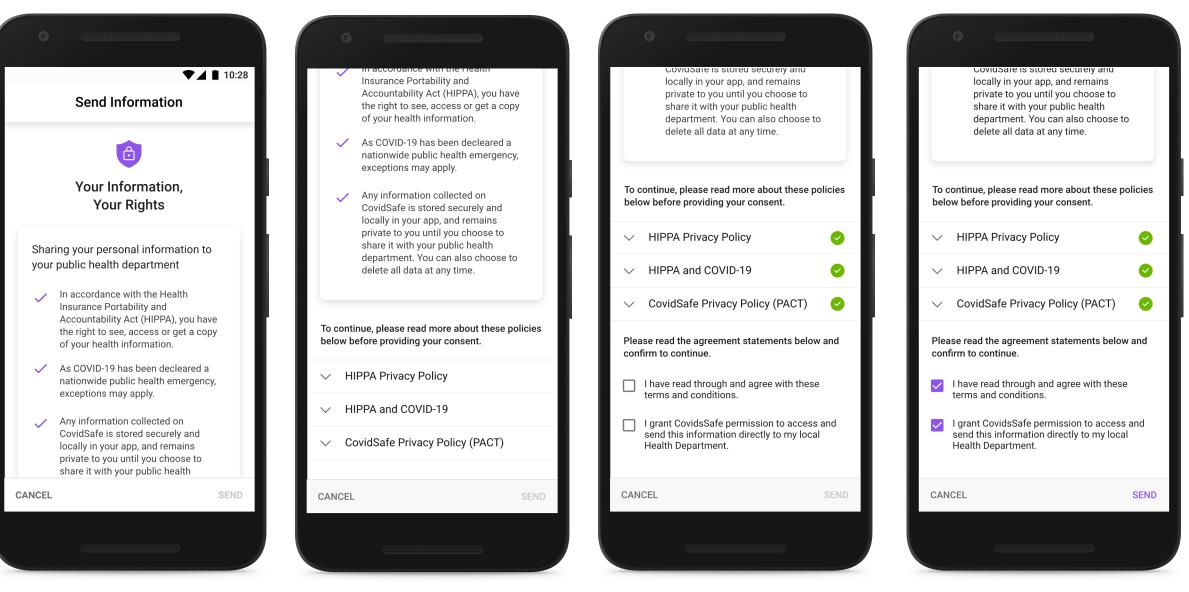
Interview module – Retrieve & Send

User initiates list retrieval

EXAMPLE Bio Authentication



Retrieved list view

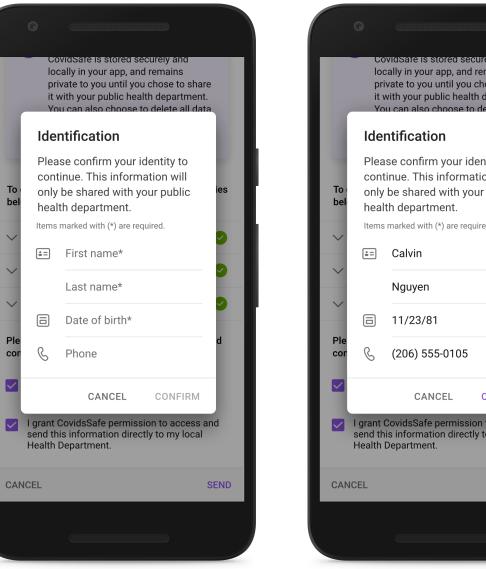


SAMPLE HIPPA consent

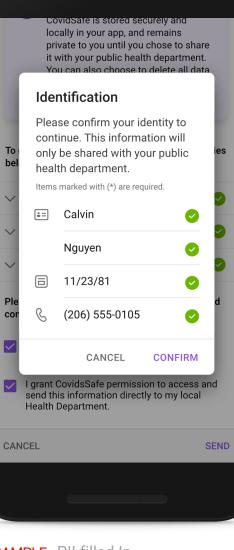


SAMPLE Confirm read sections

SAMPLE Consent granted



SAMPLE PII Authentication



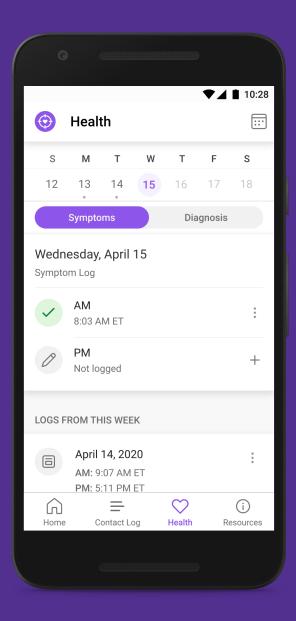
SAMPLE PII filled In

TRACK

How do you track symptoms if you test positive or are symptomatic?

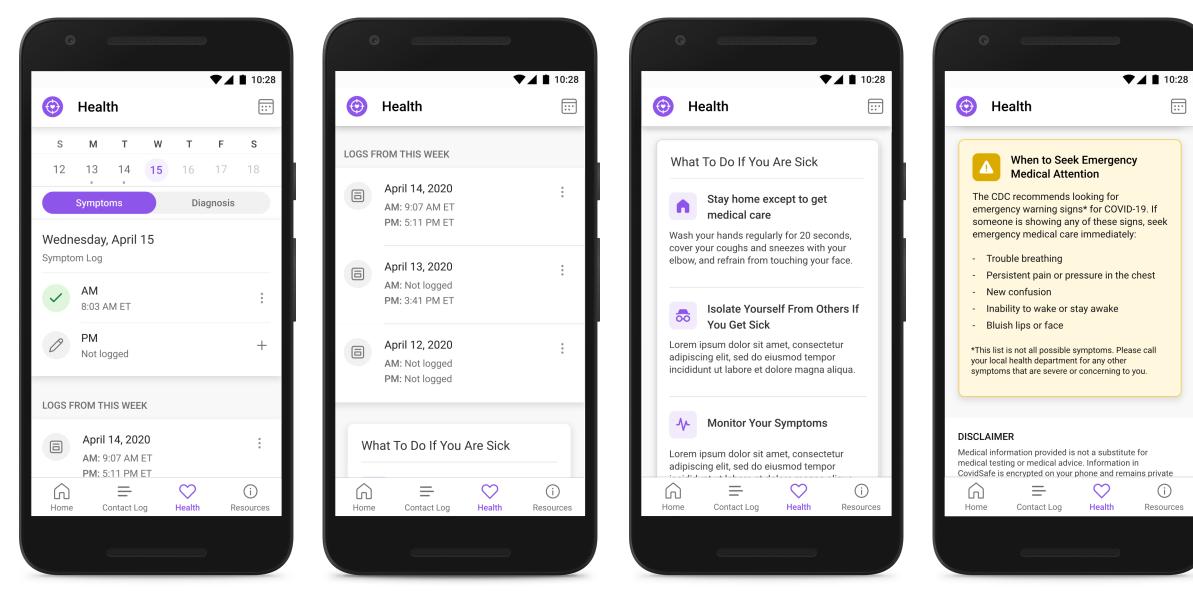
Track Your Symptoms

- Daily logs to help you track key symptom indicators
- You can opt-in to "submit" your symptoms to your local health agency if the app is connected to a case management tool



CDC emergency info + disclaimer

Prepare / Symptoms Tab



CDC self-care guidance

Health section – Symptoms tab

Current week's entries by day

Self-care tips, aka "What to do if you are sick".

Information is pulled from the CDC site.

What To Do If You Are Sick

Stay home except to get medical care

Wash your hands regularly for 20 seconds, cover your coughs and sneezes with your elbow, and refrain from touching your face.

Isolate Yourself From Others If You Get Sick

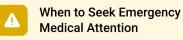
Lorem ipsum dolor sit amet, consectetur adipiscing elit, sed do eiusmod tempor incididunt ut labore et dolore magna aliqua.



Monitor Your Symptoms

Lorem ipsum dolor sit amet, consectetur adipiscing elit, sed do eiusmod tempor incididunt ut labore et dolore magna aliqua.

Information based on <u>CDC guidance</u>



The CDC recommends looking for emergency warning signs* for COVID-19. If someone is showing any of these signs, seek emergency medical care immediately:

- Trouble breathing
- Persistent pain or pressure in the chest
- New confusion
- Inability to wake or stay awake
- Bluish lips or face

Disclaimer

*This list is not all possible symptoms. Please call your local health department for any other symptoms that are severe or concerning to you.

Medical emergency content

.....

Information is pulled from the CDC, including (*) disclaimer.

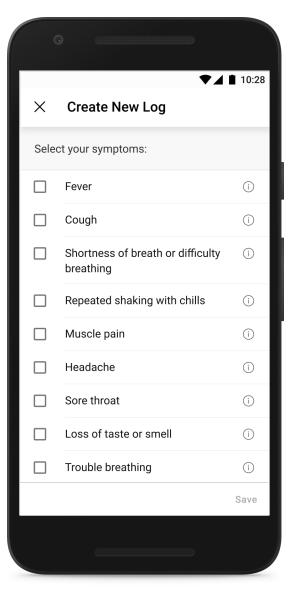
Medical information provided throughout CovidSafe is not a substitute for professional medical testing or advice.

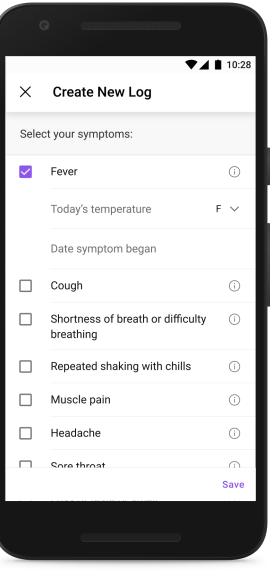
CovidSafe disclaimer

•.....

Not replacing medical professionals, phone encryption, links for more information

Prepare / Symptom Logging



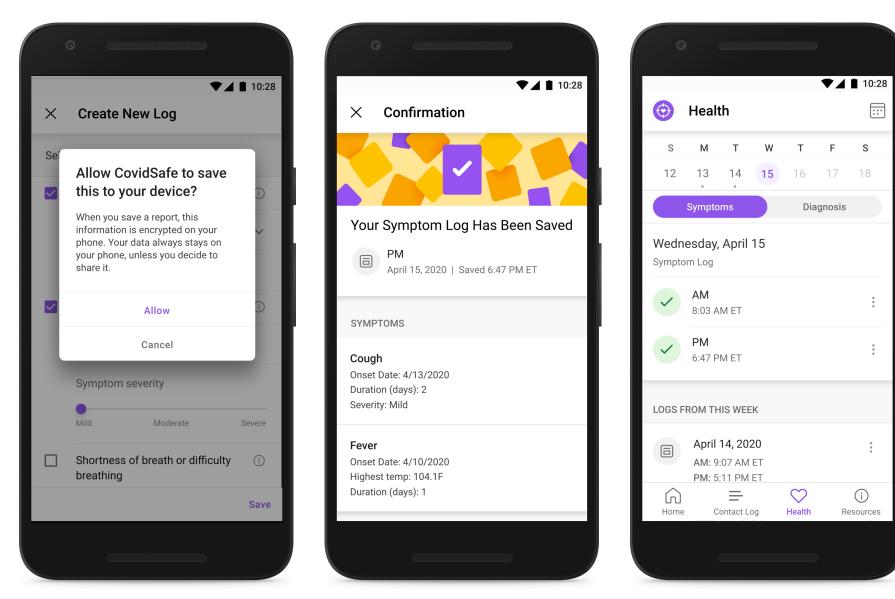


▼⊿ 🛔 10:28 × Create New Log Select your symptoms: \checkmark Fever (i) A temperature over 100 Today's te degrees F. You feel hot to the touch on your chest or back. Date symptom began Cough (i) Shortness of breath or difficulty (j) \square breathing Repeated shaking with chills (j) Muscle pain (j) Headache \square (i) Sore threat (\cdot) Save

▼▲ ■ 10:28 **Create New Log** Х Select your symptoms: \checkmark Fever (i) 102.1 F 🗸 4/13/2020 \checkmark Cough (i) Date symptom began Symptom severity Mild Moderate Severe Shortness of breath or difficulty (i) breathing Save

SAMPLE Symptom description

SAMPLE Detail examples



SAMPLE Detail examples

SAMPLE Confirmation

SAMPLE AM-PM logged

Thanks!

Contact: covidsafe@uw.edu

Website: <u>https://covidsafe.cs.washington.edu</u>